

# **SCOTTSBORO CITY**

SCHOOL SYSTEM SNAPSHOT: 2020 EDITION\*
305 S. Scott Street | Scottsboro, AL 35768 | (256) 218-2100

Superintendent Board Members Dr. Jose Reyes, Jr.

Julie Gentry, Patricia Stewart, Norman Lee Benson, John Esslinger, Jason Williams

## By the Numbers

	Schools <sup>1</sup>	6
	Students/ADM <sup>2</sup>	2,491
×	Free & Reduced Lunch  Community Eligibility Program	
	Number of Route Buses <sup>3</sup> State-Funded Buses <sup>4</sup>	23
	Students Bused	1,017
•	Full-Time Employees  Teachers	328 163
	Principals/ Assistant Principals	9
	Counselors	7
	Librarians	6
	Other Certified Employees	9
	Support Personnel	134

<sup>&</sup>lt;sup>1</sup> Schools with enrollment, including Alternative and Career Technical Education



\$1,778,987

Cost of One Month's Operation 5

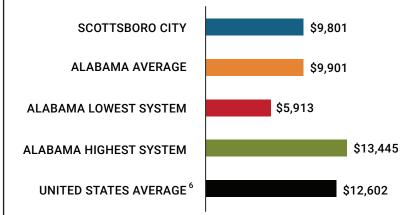


1.59

Number of Months Reserve Balance

# Compare Your School System

**Total Per-Pupil Expenditures (PPE)** 



# **Scottsboro City**

**Per Pupil Expenditures** 

Federal PPE Rank 93
State PPE Rank 62
Local PPE Rank 46



Per Pupil Expenditures among 137 systems

OVERALL SYSTEM RANK 65

<sup>&</sup>lt;sup>2</sup> Average Daily Membership

<sup>&</sup>lt;sup>3</sup> Data collected in FY16 and used for FY18 funding

 $<sup>^{\</sup>rm 4}$  Percent of school system bus fleet renewal eligible for state funding

 $<sup>^{\</sup>rm 5}$  Calculation excludes Transportation Fleet Renewal and Public School Fund Capital Outlay

<sup>&</sup>lt;sup>6</sup> 2017-2018 NEA Rankings of the States

#### **School System Revenue**

#### How was your school system funded?<sup>1</sup>

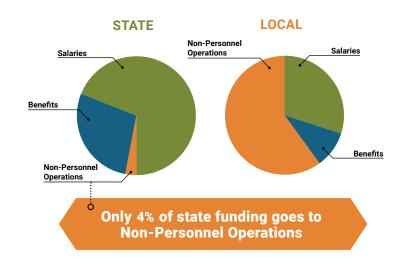


#### **School System Spending**

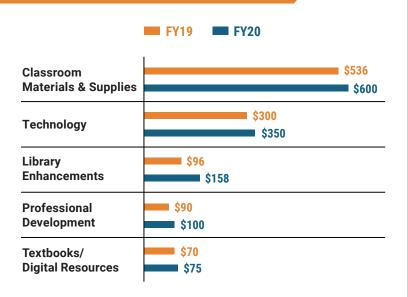
How did your school system spend state & local dollars?<sup>1</sup>

	STATE SPENDING <sup>2,3</sup>	LOCAL SPENDING <sup>2</sup>
Salaries	\$11,291,220	\$1,771,794
Benefits	\$4,563,080	\$571,694
Non-Personnel Operations	\$580,667	\$3,144,920
TOTAL	\$16,434,968	\$5,488,678

<sup>&</sup>lt;sup>1</sup> Revenues and expenditures may contain nominal variances



### **Instructional Support**



# Educational Advancement & Technology Fund



<sup>4</sup>These one-time supplemental funds may be used for repairs and deferred maintenance, classroom instructional supplies, insurance for facilities, transportation, technology and school safety measures.

#### **System Debt**

TOTAL DEBT 5 DEBT PER STUDENT \$15,888,744 \$6,378

<sup>5</sup>The debt totals in system audit reports may differ due to audit adjustments



**Sally Smith, J.D.** *Executive Director* 

**Lissa Tucker, J.D.**Director of Government Relations

43 South Jackson Street Montgomery, Alabama 36104

1-800-562-0601 | AlabamaSchoolBoards.org

<sup>&</sup>lt;sup>2</sup> Does not include debt service or capital outlay

<sup>&</sup>lt;sup>3</sup> Includes 10-mill match